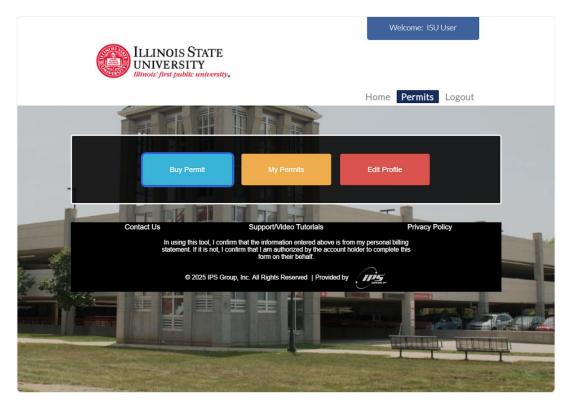
# **Welcome to the Online Permit Application System**

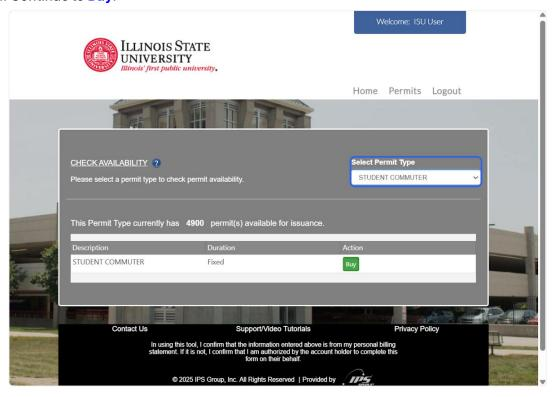
### Login

Login to your account at <a href="https://illinoisstate.thepermitportal.com/">https://illinoisstate.thepermitportal.com/</a>. Once logged in, select <a href="https://illinoisstate.thepermitportal.com/">Buy</a>
<a href="https://illinoisstate.thepermitportal.com/">Permit.</a>

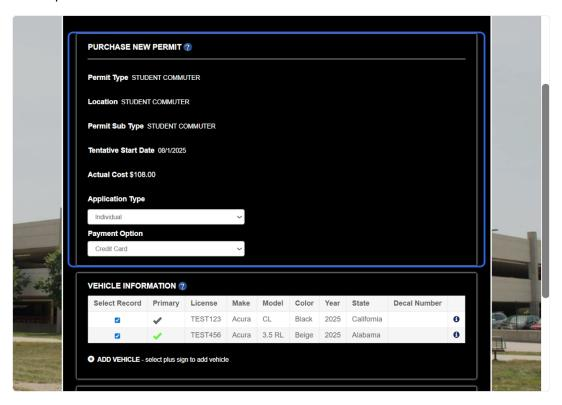


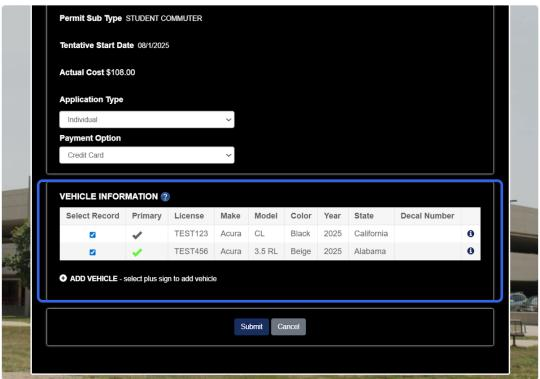
#### **Permit Application**

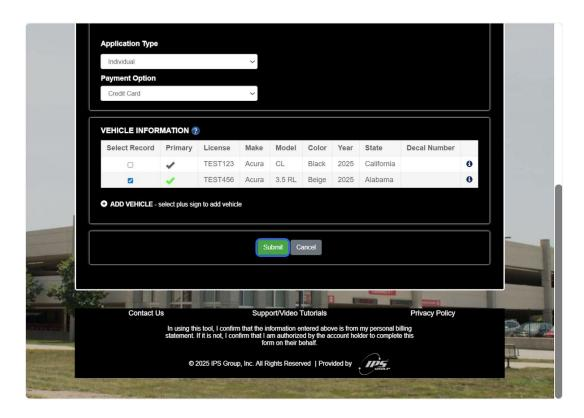
On the following page, proceed to **Select Permit Type** and choose from the available permits listed. Continue to **Buy**.



Complete the permit application below by selecting or adding the vehicle that you would like to purchase the permit for and **Submit**.

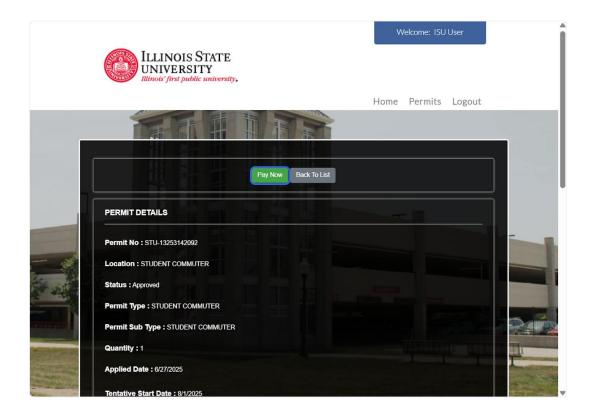


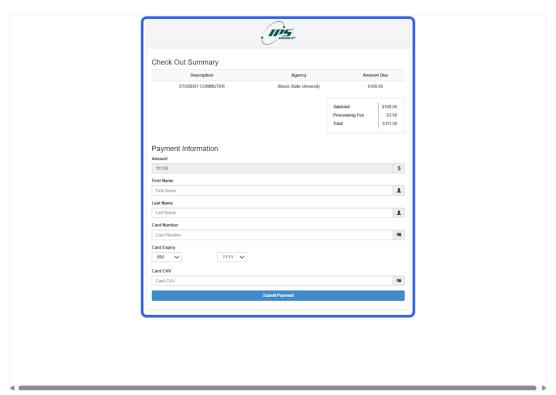




## **Submit Payment**

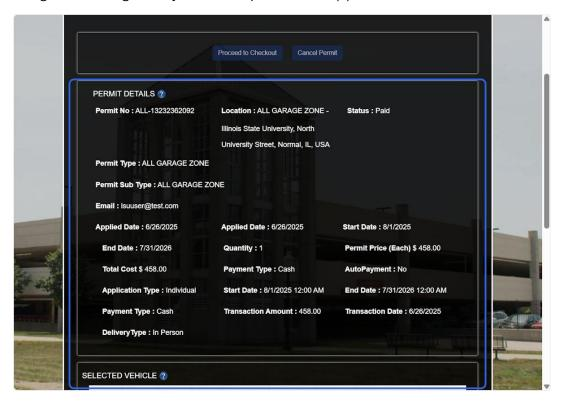
Continue to Pay Now and enter your card details. Continue to Submit Payment.





# **Transaction Complete**

Once payment is processed, the Permit Details page will provide the transaction details. Your permit is digital and assigned to your vehicle plate number(s).



#### Questions

Feel free to contact us with any questions.

Phone: 309-438-8391

Email: parking@illinoisstate.edu